



# PATH TO ZERO – DECARBONISATION REPORT

2022 - 2023





#### **CONTENTS**



#### INTRODUCTION

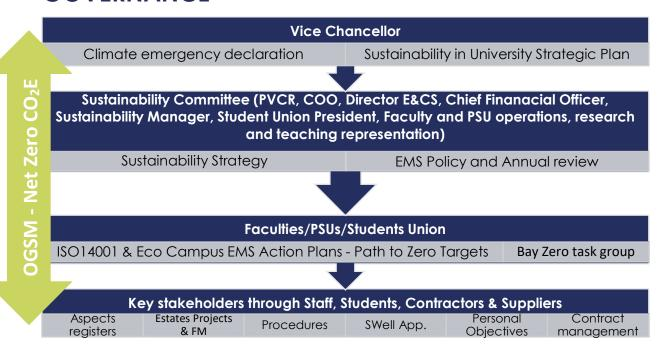
In October 2019, Swansea University declared a Climate Emergency and committed to being Zero Carbon by 2035.1

Our <u>Sustainability and Climate Emergency Plan 2020 - 2025</u> clearly defines our climate emergency targets.

In June 2022 the university published a comprehensive science-based Decarbonisation Action Plan identifying interventions required on our path to zero by 2023. This report was produced in partnership with the Carbon Trust and Welsh Government Energy Service: Decarb Action Plan Summary Report.

This Path to Zero annual report, provides an overview and update on our progress, outlining our emissions and performance against our decarbonisation targets and intervention plans.

#### **GOVERNANCE**



#### OGSM = OBJECTIVES, GOALS, STRATEGIES AND MEASURES

<sup>&</sup>lt;sup>1</sup> Net Zero in scope 1 & 2 as per https://www.sdgaccord.org/climateletter



#### **DRIVERS**

## Key drivers for carbon management and change at Swansea University include:

#### International and National Regulation

- 2005 Kyoto Protocol, UK government set targets in  $CO_2$  reduction, 34% by 2020 and 80% by 2050 (1990 baseline).
- 2016 UK and 195 countries deal to tackle climate change, the Paris Agreement commits international community to reduce GHG emissions to avoid the most severe impacts of climate change.
- 2019 IPCC (Intergovernmental Panel on Climate Change) issues report on impacts of a 1.5°C raise in temperatures highlighting need for urgent climate change mitigation.
- 2021 COP26 signing of the Glasgow Climate Pact and agreeing the Paris Rulebook – Movement towards measurable actions for lowering emissions, improve resilience and provide finance for rapid intervention for 1.5°C goal.
- 2022 at COP27: Countries reaffirmed their commitment to limit global temperature rise to 1.5°C. Agreement to provide loss and damage funding for vulnerable countries. Accountability on commitments made by sectors, businesses and institutions. Pathway created to align finance towards low emissions and climate resilient development.
- 2023 at CO28: funding for loss and damage announced and acknowledged fossil fuels root cause of climate change, with an agreement by countries to transition away from fossil fuels in energy systems, in just, orderly and equitable manner, accelerating action in this decade, to achieve net zero by 2050 in line with science.

#### **Relevant legislation**

- Climate Change Act
- Environment (Wales) Act (net zero 2050)
- Energy Performance of Buildings Regulations
- The Climate Change (Carbon Budgets & Interim Emissions Targets) (Wales) Regulations
- Guidance: Public sector net zero reporting guide
- Guidance: <u>Standardised Carbon Emissions Reporting Framework</u> Reputation
- Climate Emergency Declaration and Zero Carbon Commitment, ISO14001, Green League, People and Planet, 2019 Campus protests and climate strikes.

#### **Economic and Financial**

- Revenue & Energy Resilience Savings on bottom-line and risk from increasing and volatile energy costs
- Research and Innovation (Partners e.g. SPECIFIC)
- HEFCW Requirements
- HESA Estates Management Records (EMR)



#### **PERFORMANCE**

The **boundaries of data** capture for the calculation of Scope 1 and 2 emissions encompass facilities where the University is sole utility procurer. The university follows GHG Protocol, HE/FE sector and Welsh Government Net Zero Public Sector guidance for scoping and reporting all emissions including scope 3. This includes: Singleton Park Campus buildings, student residences, Singleton Lodge, Bay Campus buildings excluding residences, Sketty Sports Centre and Pavilion.

In 2015 the University, previously a single campus based at Singleton Park, undertook a 65 acre expansion project opening the Bay Campus, becoming a dual campus university. The Bay campus on the East approach to Swansea City Centre, is a mixture of academic and research buildings which increased the total floor area by 51,574m². Due to this substantial change it was agreed by Higher Education Funding Council Wales (HEFCW) and Swansea University, that 2015 – 2016 would be recognised as the institutions representative carbon management baseline year (HEFCW carbon management policy).

#### TOTAL EMISSIONS TARGETS AND PERFORMANCE



**Scope 1 and 2 target:** Zero carbon for direct emissions (scope 1 and 2) by **2035**, with at least a 70% reduction by 2030<sup>2</sup>. On average 5% reduction annually.

**Scope 3 target:** Achieve (on average) a 2.5% year on year reduction in scope 3 emissions, 50% by **2035** (35% by 2030)<sup>2</sup>. On average 2.5% reduction annually.

**Annual decarbonisation budget**: £3m, Estates and Campus Services, Net Zero budget reviewed and set annually and subject to financial Sustainbility and external funding sources.

<sup>&</sup>lt;sup>2</sup> Emissions are tracked against targets from <u>our HEFCW agreed 2015/16</u> baseline year.



Emissions tCO2e	Total Scope 1 & 2 tCO2e	Reduction %	Total Scope 3 tCO2e	Reduction %
15/16 Baseline	17,603		90,260	
16/17 Actual	18,270	3.8%	77,514	-14.1%
17/18 Actual	16,152	-8.2%	46,669	-48.3%
18/19 Actual	15,170	-13.8%	40,019	-55.7%
19/20 Actual	12,866	-26.9%	37,433	-58.5%
20/21 Actual	13,247	-24.7%	34,364	-61.9%
21/22 Actual	11,685	-33.6%	75,595	-16.2%
22/23 Actual	12,142	-31.0%	83,554	-7.4%
22/23 Target	11,442	-35%	74,464	-17.5%
23/24 Target	10,562	-40%	72,208	-20.0%
24/25 Target	9,681	-45%	69,951	-22.5%
25/26 Target	8,801	-50%	67,695	-25.0%
26/27 Target	7,921	-55%	65,438	-27.5%
27/28 Target	7,041	-60%	63,182	-30.0%
28/29 Target	6,161	-65%	60,925	-32.5%
29/30 Target	5,281	-70%	58,669	-35.0%
30/31 Target	4,401	-75%	56,412	-37.5%
31/32 Target	3,521	-80%	54,156	-40.0%
32/33 Target	2,640	-85%	51,899	-42.5%
33/34 Target	1,760	-90%	49,643	-45.0%
34/35 Target	880	-95%	47,386	-47.5%
35/36 Target	0	-100%	45,130	-50.0%
Performance				
22/23 Actual vs Target	700	6%	9,090	12%
Change Since prev. yr	457	4%	7,959	11%
Change Since 2015:	-5,460	-31%	-6,706	-7%

## Summary of Path to Zero performance

#### **OBSEVATIONS:**

13 years to 2035/36

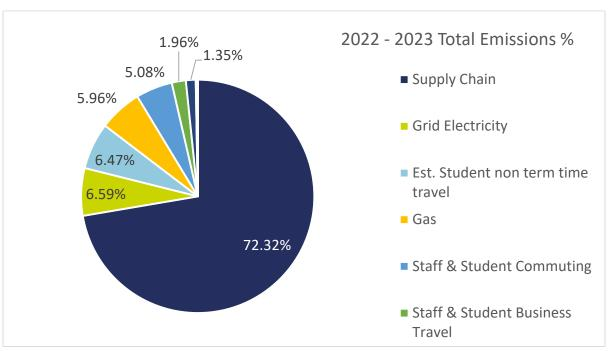
SCOPE 1 & 2 EMISSIONS: Increase in 2022/23 compared to the previous year. A result of increased energy consumption (2%) and grid electricity carbon intensity (7%).

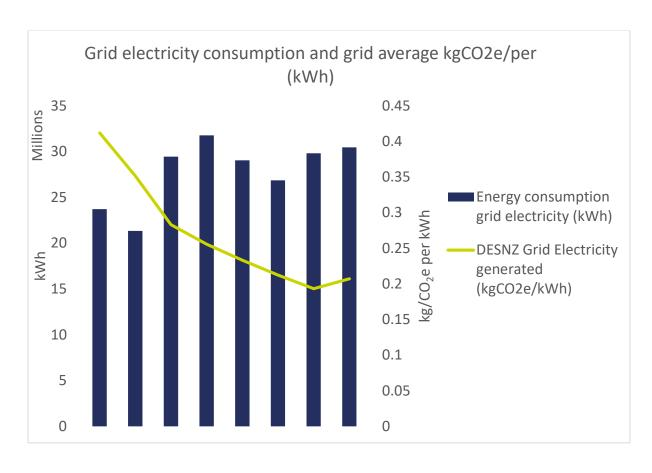
31% reduction in scope 1&2 emissions since 2015/16, against net zero target of 35% by 2022/23 slightly behind plan.

**SCOPE 3 EMISSIONS:** Increase in 2022/23 compared to the previous year. This is due to improved accuracy and wider scope of emissions estimates, whilst there were also increases in supply chain expenditure.

7% reduction in scope 3 emissions since 2015/16 against the 17% reduction by 2035/36 and therefore behind plan.









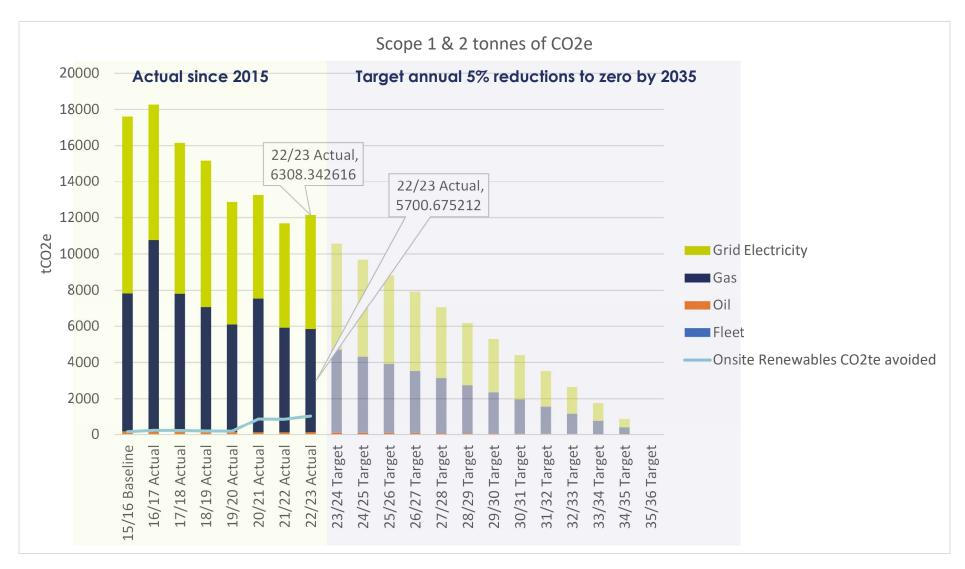
	Scope	1 tc	O2e	Scope	2 <b>t</b> CO2e		
Emissions tCO2e	. Gas	Fleet	Oil	Grid Electricity	Onsite Renewables CO2te avoided	Total Scope 1 & 2 tCO2e	Reduction %
15/16 Baseline	7,649	18	162	9,774	163	17,603	
16/17 Actual	10,617	10	139	7,505	235	18,270	3.8%
17/18 Actual	7,654	9	153	8,335	230	16,152	-8.2%
18/19 Actual	6,871	4	175	8,120	203	15,170	-13.8%
19/20 Actual	5,944	2	151	6,770	194	12,866	-26.9%
20/21 Actual	7,424	5	115	5,703	880	13,247	-24.7%
21/22 Actual	5,796	6	117	5,766	877	11,685	-33.6%
22/23 Actual	5,701	5	128	6,308	1,051	12,142	-31.0%
22/23 Target	4,972	12	105	6,353		11,442	-35%
23/24 Target	4,589	11	97	5,864		10,562	-40%
24/25 Target	4,207	10	89	5,375		9,681	-45%
25/26 Target	3,824	9	81	4,887		8,801	-50%
26/27 Target	3,442	8	73	4,398		7,921	-55%
27/28 Target	3,060	7	65	3,909		7,041	-60%
28/29 Target	2,677	6	57	3,421		6,161	-65%
29/30 Target	2,295	5	49	2,932		5,281	-70%
30/31 Target	1,912	4	41	2,443		4,401	-75%
31/32 Target	1,530	4	32	1,955		3,521	-80%
32/33 Target	1,147	3	24	1,466		2,640	-85%
33/34 Target	765	2	16	977		1,760	-90%
34/35 Target	382	1	8	489		880	-95%
35/36 Target	0	0	0	0		0	-100%
Performance							
22/23 Actual vs Target	729	-6	22	-45		700	6%
Change Since prev. yr	-95	0	10	542	174	457	4%
Change Since 2015:	-2,677	-12	-35	-3,465	888	-5,460	-31%

## Summary of 2015 - 2023 performance

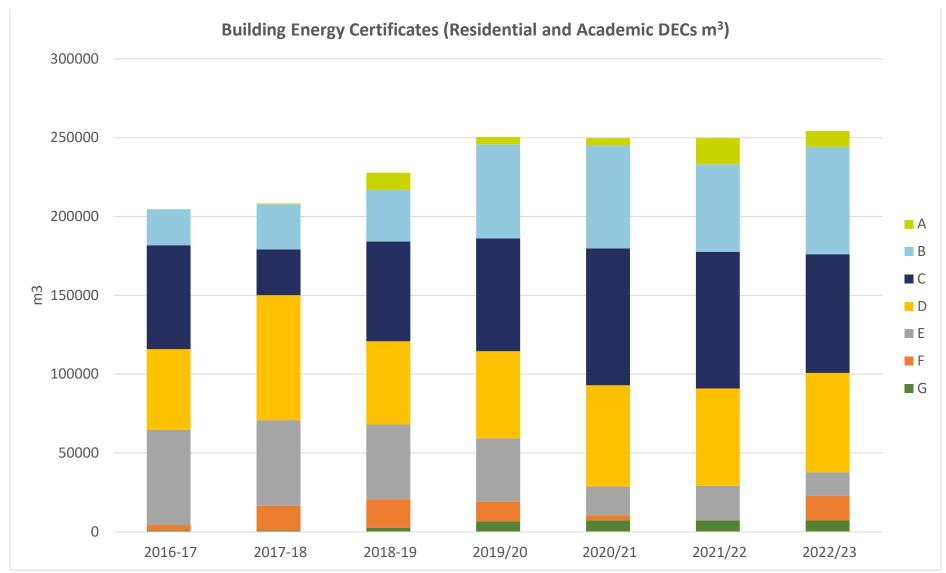
#### **SCOPE 1 & 2**

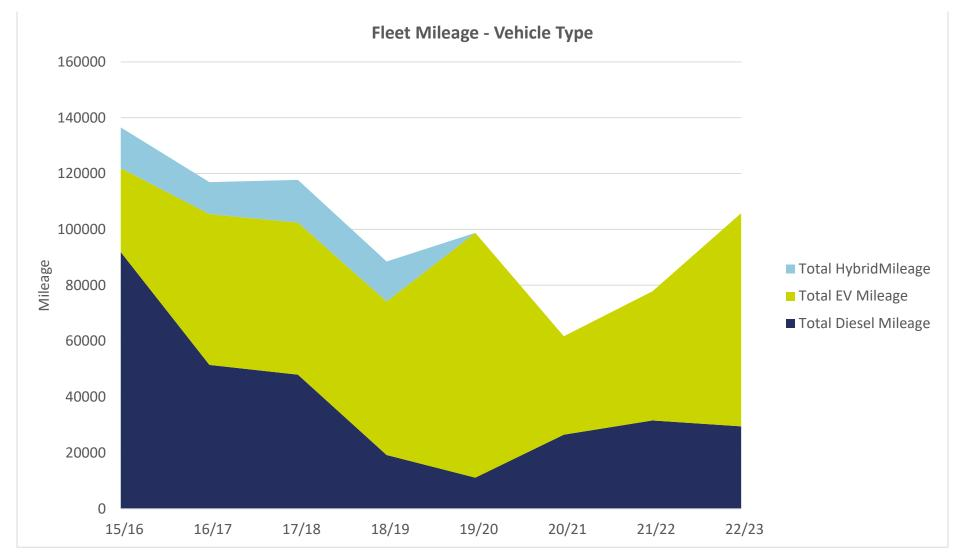
2022/23 Scope 1 & 2 emissions are slightly behind our Path to Zero target of -35% reduction at -31%. Principally due to an increase in kWh of grid electricity consumed and an increase in national grid electricity carbon intensity.

University decarbonisation interventions with fleet, gas heating, light, power systems and renewables have contributed to reductions, despite increases in overall tonnes of CO<sub>2</sub>e emissions when compared to the previous year.









	Scope 3 <b>t</b> CO2e									
Emissions tCO2e	Waste	Water Supply	Wastewater	Supply Chain	Staff & Student Business Travel	Staff & Student Commuting	Est. Student non term time travel	Est. student external accommodation	Total Scope 3 tCO2e	Reduction %
15/16 Baseline	41	96	192	51,024	291	3,312	33,478	1,825	90,260	
16/17 Actual	27	98	191	38,770	372	2,753	33,478	1,825	77,514	-14.1%
17/18 Actual	27	99	195	32,063	1,342	6,104	5,014	1,825	46,669	-48.3%
18/19 Actual	24	86	168	25,500	1,780	5,994	4,642	1,825	40,019	-55.7%
19/20 Actual	21	82	161	26,120	1,200	3,552	4,470	1,825	37,433	-58.5%
20/21 Actual	12	30	52	24,352	82	3,635	4,376	1,825	34,364	-61.9%
21/22 Actual	17	33	57	63,826	1,199	3,658	4,979	1,825	75 <i>,</i> 595	-16.2%
22/23 Actual	29	45	48	69,208	1,880	4,859	6,189	1,296	83,554	-7.4%
22/23 Target	34	79	159	42,094	240	2,733	27,619	1,506	74,464	-17.5%
23/24 Target	33	77	154	40,819	233	2,650	26,782	1,460	72,208	-20.0%
24/25 Target	32	75	149	39,543	226	2,567	25,945	1,415	69,951	-22.5%
25/26 Target	31	72	144	38,268	218	2,484	25,108	1,369	67,695	-25.0%
26/27 Target	30	70	139	36,992	211	2,401	24,272	1,323	65,438	-27.5%
27/28 Target	29	67	135	35,716	204	2,319	23,435	1,278	63,182	-30.0%
28/29 Target	28	65	130	34,441	196	2,236	22,598	1,232	60,925	-32.5%
29/30 Target	27	63	125	33,165	189	2,153	21,761	1,186	58,669	-35.0%
30/31 Target	26	60	120	31,890	182	2,070	20,924	1,141	56,412	-37.5%
31/32 Target	25	58	115	30,614	175	1,987	20,087	1,095	54,156	-40.0%
32/33 Target	24	55	111	29,339	167	1,905	19,250	1,050	51,899	-42.5%
33/34 Target	23	53	106	28,063	160	1,822	18,413	1,004	49,643	-45.0%
34/35 Target	22	50	101	26,787	153	1,739	17,576	958	47,386	-47.5%
35/36 Target	21	48	96	25,512	146	1,656	16,739	913	45,130	-50.0%
Performance										
22/23 Actual vs Target	-5	-35	-110	27,113	1,640	2,127	-21,430	-210	9,090	12%
Change Since prev. yr	12	12	-9	5,382	681	1,201	1,210	-529	7,959	11%
Change Since 2015:	-12	-52	-144	18,184	1,589	1,547	-27,289	-529	-6,706	-7%

#### SCOPE 3

Summary of 2025 – 2023 performance.

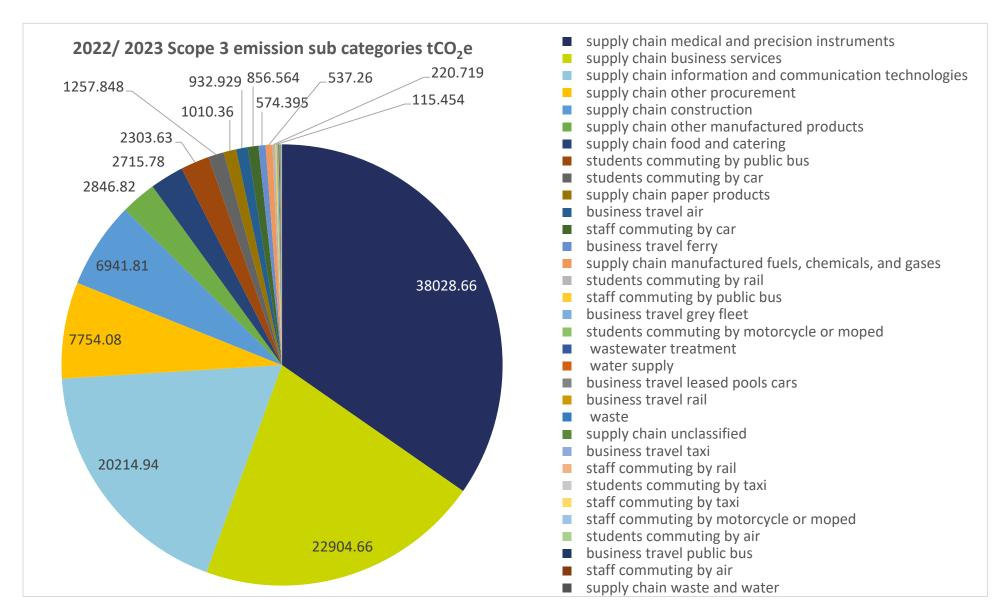
Scope 3 emissions increased by 11% in 2022/23 versus the previous year, and maintained a decreased of 7% since the 2015/16 baseline year. This is behind the 2022 – 2023 planned reduction target of 17.5%.

Improvements to methods used to calculate supply chain (<u>Higher Education supply chain emissions tool (HESCET)</u>)<sup>1</sup> increased expenditure and travel emissions all contributed to the 22/23 rise.

Supply chain, business travel and commuting emissions are currently behind the reduction targets for 2022/23.

Student non-termtime travel, external student accommodation, waste, water and wastewater emissions continue to be ahead of targeted reductions.



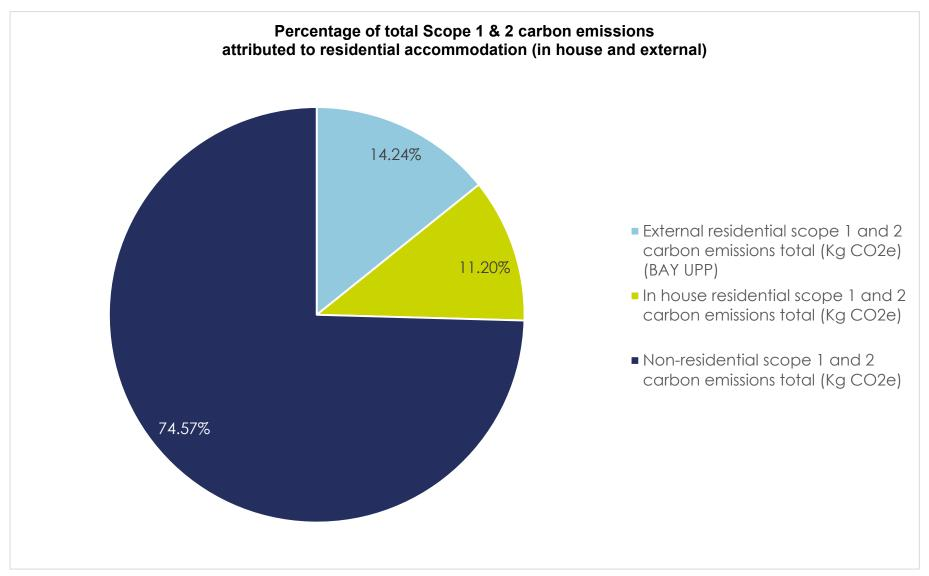




#### SCOPE 1 & 2 KPIs

	35/36 Target	25/26 Target	Annual	22/22	22/23 Target	2015/16
КРІ	100%	50%	difference A Vs T	22/23 Actual	35%	Baseline
Total scope 1 and 2 carbon emissions (Kg CO2e)	0	8,792,367	6.2%	12,142,061	11,430,077	17,602,509
Non-residential scope 1 and 2 carbon emissions total (Kg CO2e)	0	7,211,389	12.6%	10,552,191	9,374,805	14,422,778
In house residential scope 1 and 2 carbon emissions total (Kg CO2e)	0	1,580,979	-22.9%	1,584,383	2,055,272	3,161,957
External residential scope 1 and 2 carbon emissions total (Kg CO2e) (BAY UPP)				1,296,360		
Total scope 1 and 2 carbon emissions (kgCO2e) /m2	0.00	35.16	1.7%	46.48	45.70	70.31
Total non-Residential scope 1 and 2 carbon emissions (kgCo2e) /FTE student	0.00	483.17	2.9%	646.40	628.13	966.35
Total scope 1 and 2 carbon emissions (kgCO2e) /£1m	0.000	0.030	-23.8%	0.029	0.04	0.059
Total scope 1 and 2 carbon emissions (kgCo2e) /FTE Staff + Students	0.00	504.50	-14.8%	558.96	655.86	1,009.01
Total residential scope 1 and 2 carbon emissions (kgCO2e) /bed spaces	0.00	704.54	-2.4%	893.62	915.90	1,409.07

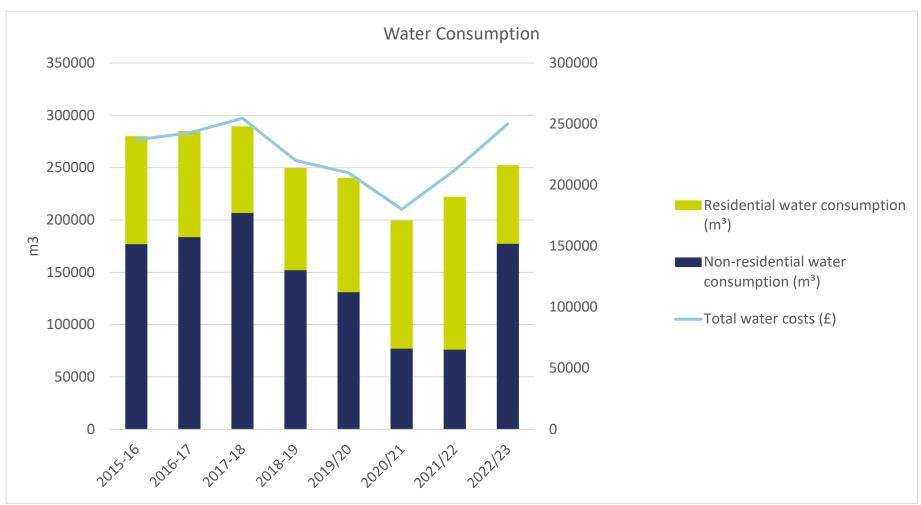






#### **WATER**

University water consumption targets are aligned with the scope 3 emissions targets of a 50% reduction by 2035 from a 2015 baseline year. The unviersity is currently ahead of target with -21% reduction against a target of -15% by 2021/22.





#### **PLAN**

#### PLEASE SEE LINK BELOW:





### **DECARBONISATION ACTION PLAN – 2023/24 UPDATE**

MEASURE	PERIOD	OWNER	SCOPE	TARGET REDUCTION	RESOURCE	COST £
SYSTEMS - ENABLERS						
*Carbon Trust – Path to Zero action plan (CE 15. Transition Plan)	Complete 2021/22	Carbon & Energy Manager & Sustainability	1 & 2	Oil, Gas, F-Gas, Diesel, Electricity	Sustainability	£48,000
Heat decarbonisation study Singleton campus (ARUP)	2023 - 24	E&CS Energy & Carbon Manager & Projects	1, 2 & 3	Gas	E&CS	£114,000
EMS & Eco Campus	Ongoing	Sustainability & SU teams			Sustainability	£1,000
Net Zero Vision	2022 - 24	Sustainability & ISS	1 2 2 2	All	HEFCW Sustainability, ISS & FSE	£150,000
E-Carbon Literacy Training Development (Cynnal Cymru)	2022 - 24	Sustainability & Climate Change Network	1, 2 & 3	All	HEFCW Sustainability, & PSPU	£50,000
Energy and Water Treasure Hunts	2024/25	Energy & Carbon Manager &			E&CS	Staff
RENEWABLES						
Solar PV (Elec) Project (1800 roof mounted panels)	Complete 2022/23	Carbon & Energy Manager, E&CS			SALIX	£1,750,000
Y Twyni - Solar PV (Elec), Battery & EV chargers (x5) Project	Complete 2022/24	FSE & E&CS	2	Grid Electricity	Research	£500,000
CISM - 3 x Horizontal wind turbines & solar PV	Complete 2022/25				Research	£1,500,000
Maintain & improve existing campus renewables	Ongoing	E&CS	1, 2 & 3	Grid Electricity & Gas	Various	
Sport Centre - Solar PV array upgrade			2	Grid Electricity	E&CS	£100,000
Explore CPPA opportunities	2023 - 24	E&CS Energy & Carbon Manager			E&CS	Staff
Consider opportunities to increase on campus direct wire renewables (Bay & Singleton Campus)			1 & 2	Grid Electricity & gas	E&CS	Staff
SUBTOTAL						£4,213,000

MEASURE	PERIOD	OWNER	SCOPE	TARGET REDUCTION	RESOURCE	COST £
PROJECTS & EFFICIENCIES					•	
General lighting upgrades/ controls (T12 & T8 fluorescent to LED) Faraday, Glyndwr, Wallace.	Complete 2022/23	E&CS Energy & Carbon Manager	2	Grid Electricity	E&CS	£328,000
LED Lighting Singleton & Bay (Elec) project (Phase	Complete 2022/23	E&CS Energy & Carbon Manager	2		Salix & E&CS	£3,400,000
Residences BMS controls improvement project	Complete 2022/23	E&CS BMS Manager	1	Grid Electricity, gas & water	Salix	£157,000
Pilot Net Zero Ready Building – Haldane refurbishment (Air Source Heat Pump & Efficient glazing & smart LED lighting)	Complete 2023/24	E&CS Project Officer	1 & 2	Gas & Grid Electricity	E&CS	TBC
Pilot Net Zero Ready Building – Fulton refurbishment (BRE or RICS)	On Hold	E&CS Project Officer	1, 2 & 3	All	E&CS	TBC
LED Lighting Singleton & Bay (Elec) project Phase 2	2023 - 25	E&CS Energy & Carbon Manager	2		E&CS	£1,400,000
Pilot heating system replacement/ decarbonisation - Faraday lecture block	2024 - 25	E&CS Project Officer	1	Gas	E&CS	TBC
Implement heat network & energy centre decarbonisation	2024 - 2038	E&CS Various - Energy & Carbon Manager	1	Gas	TBC	TBC
Wales National Pool decarbonisation study & action plan (heat, equipment efficiencies, pool covers, building fabric improvements)	2022 - 23	E&CS Energy & Carbon Manager	1, 2 & 3	Onid Floodricks, was 9	WGES	Subject to report
General BMS upgrades	Ongoing	E&CS BMS Manager		Grid Electricity, gas & water	E&CS	£50,000
General sub meter upgrades	Ongoing	E&CS BMS Manager		water	E&CS	£20,000
Projects building refurbishments with energy efficiency (BRE Fit-Out/ RICS SKA)	Ongoing	E&CS Project Officers			Capital	
EV Fleet & public charging facilities Singleton campus	2023 - 24	E&CS Project Officer & E&CS Sustainable Travel Officer	1	Diesel & Petrol	E&CS	£50,000
General building rationalisation	Ongoing	Director E&CS	1 & 2	Electricity, gas & water	Capital	
SUBTOTAL						£5,405,000



MEASURE	PERIOD	OWNER	SCOPE	TARGET REDUCTION	RESOURCE	COST £
TRAVEL						
Santander Bike Scheme					E&CS contribute	£25,000
SWell Travel Buddy app.					Sustainability	£3,000
British Cycling Ride Leaders training & led rides British Cycling in house Ride Leader Training for staff & student certification.	Annual	E&CS Sustainable Travel Officer			British cycling	£3,000
On road cycle training & activities to support access to active travel for disabled students			3	Diesel, Petrol & Wellbeing	Sustainability	£2,000
Bike, Safety Switch on event (lights, locks, Hi-Viz.)						£3,500
Bike to Work & EV Car Salary Sacrifice Schemes		Sustainability & HR			HR, Finanace and	Staff
Tusker Car scheme (including ULEVs)					Sustainability	Stall
Student Union & Student Travel Training		Sustainability & SU			Sustainability	Staff
Discounted staff & student annual & term time bus passes						
Free bus travel for HSV students (645)	Ongoing					£199,000
Bike Maintenance workshops					External partners	Staff
Dr bike & bike roadshow		E&CS Sustainable Travel Officer			External partners	Staff
Discounted bike purchase					Local providers	Staff
General fleet improvements			1		Sustainable Travel Officer	
Our Travel Strategy commitments	2021 - 25		1 & 3		Sustainability	
SUBTOTAL						£235,500



MEASURE	PERIOD	OWNER	SCOPE	TARGET REDUCTION	RESOURCE	COST £
WASTE						
Zero Waste to Landfill Carbon Trust Accreditation	Complete 2022/23	Waste & Recycling Officer, Sustainability, E&CS			Sustainability &	£2,000
Implement Sustainable Furniture Supplier Agreement (Leasing, remanufacturing services)	Complete 2023/24	Procurement & Waste & Recycling Officer	3	Supply chain, Waste &		Staff
WARP-IT Creation of central recycling rub at Singleton	Ongoing	EAGS FIUJECIS A WASIE A RECYCIIIIG	3	Fuel	Campus Operations	£2,000
Campus /to improve officiancy of material	Ongoing	Officer			Ороганопо	TBC
Our Working Environment Strategy - Waste & Recycling commitments	2021 - 25	Waste & Recycling Officer, Sustainability, E&CS				
WATER & WASTEWATER						
Sports village water supply repairs & efficiency improvements	Complete 2023/24	E&CS Energy & Carbon Manager		Heating, Electric, Water &	E&CS	£1,000
Develop Water Efficiency Action Plan	2024 - 25	E&CS Energy & Carbon Manager	1,2&3	Wastewater	E&CS	
Develop & deliver water efficiency awareness & engagement campaign with Dwr Cymru & SOS.	2024 - 25	E&CS Energy & Carbon Manager & Sustainability			Sustainability	
PROCUREMENT						
Update printing & paper policy to deliver efficiencies	Complete 2023/24	Procurement, ISS, E&CS & Sustainability	2 & 3	Electricity, Waste & supply chain	NA	
Update business travel policy to reduce CO2e	2024/25	Procurement, ISS, E&CS & Sustainability	1 & 3	Travel	NA	
LEAF accredited laboratories (Increase No. YoY)		Sustainability & Faculties (Environment	1, 2 & 3		Sustainability	
Sustainability in key tender & contract requirements	Ongoing	Procurement & Sustainability Officers	1, 2 & 3	All	Various	
Net Positive Futures Supplier Engagement Tool	3	Procurement & Sustainability Officers	3		HEFCW - HEPCW	
ENGAGEMENT						
Green Impact - Launch	Complete 2023/24	5000 Overteine billte 065 een	4 0 0 0		Overtain a billib	05.050
SOS SWITCH OFF – Residences engagement SWell – Staff & Student engagement support	Ongoing Ongoing	E&CS Sustainability Officer	1, 2 & 3 1, 2 & 3	All	Sustainability	£5,850 £30.000
OFFSETING	Origonia		1, 2 0 0			200,000
Offsetting trial - FSE Biosciences	2023 - 24	FSE Prof. & E&CS Sustainability Manager				
Our Natural Environment strategy - Biodiversity Commitments	Ongoing	E&CS Biodiversity Officer Sustainability	All	All	Sustainability	TBC
SUBTOTAL						£40,850
GRANDTOTAL						£9,894,350







Haldane Building, air source heat pump



Y Twyni 5 x EV chargers



CISM Building 3x Crossflow wind turbines



## SUSTAINABILITY STRATEGY 2021 – 2025 OUR CLIMATE EMERGENCY SUCCESSES AND COMMITMENTS

#### OUR KEY SUCCESSES (2016-2020)



#### STRATEGIC

We declared a Climate Emergency in 2019 and signed the Global Universities and Colleges Climate Letter

Responding to the Climate Emergency – in our operations, teaching, research and Civic Mission - is now a core commitment of the University's **Strategic Vision and Purpose** 

Divestment of our endowments from all fossil fuel holdings and associated activities in 2019

#### CARBON MANAGEMENT

Negotiations (with regulators) to adopt an emissions baseline of 2015/16 compared to most institutions' use of 2005 or 2010 – meaning our targets are more ambitious

A publicly available **Carbon Management Plan** for scope 1, 2 and 3 emissions has been published since 2016

Achieved a 100% score for Carbon Management in the 2019 Guardian-published **People and Planet University League** 

Developed the "Path to Zero" concept and approach for stakeholder engagement around the Climate Emergency

Developed new corporate procedures as part of the EMS around key climate impacts including F-gases, waste, business travel and printing

Reduced total University carbon emissions by **9,276**tonnes of carbon dioxide equivalent (CO<sub>2</sub>e)
since baselining (scope 1, 2 and 3), against a
backdrop of a growing university (FTE staff and student
headcount and teaching space)

Reduced building, utility and fleet, scope 1 and 2 carbon emissions by **2,432 tonnes of CO<sub>2</sub>e** since baselining, against a backdrop of a growing teaching space

#### **INFRASTRUCTURE**

16% drop in CO<sub>2</sub>e from electricity consumption since 2015/16 on target for zero carbon by 2035

All three new buildings in 18/19 achieved BREEAM

Excellent – The College, Computational Foundry and Engineering North

CHP electricity power output increased from 1.3MWh to 1.7MWh and heat output increased from 0.5MW to 1.5MW

£1M investment in small and medium scale energy efficiency projects, including LED lighting, heating controls and utility metering

All individual buildings sub-metered for recording utility use and **consumption dashboards** developed within the Building Management System

Building Energy Performance Rating (DEC Score) improved from 85 in 2016 to 78 in 2020

Solar PV installed capacity increased from 50KW to 490KW with **2,670,052 kWh of renewable** energy generated since **2015/16**, avoiding 376 tonnes CO<sub>2</sub>e and saving £330,000 of imported grid electricity

#### **ENGAGEMENT**

First university in Wales to actively engage students in The Student Energy Project (TSEP) at our Singleton halls, which challenged and educated student residents to reduce energy, carbon emissions and costs. TSEP recorded an annual 4% reduction in electricity consumption, equating to 60,000 kWh and £6k of savings

Switch off campaign run every year with up to 7.5% energy reduction. Since 2015/16 we have engaged over 200 staff and student volunteers in an energy waste hunt, returning to buildings after dark to check and challenge staff and student energy conservation efforts

Visualised management of energy through **Energy Dashboards** to provide staff with information on utility use within buildings

Through the bespoke, award-winning SWell engagement app, we engaged over 50% of staff and have nudged behaviours towards lowering our individual and collective carbon footprints, with over 400,000 positive actions completed including: using energy hungry appliances efficiently, reporting equipment faults and leaks, choosing sustainable and active travel methods, avoiding waste and purchasing less

Through the annual **Energy Week** campaign, we have collaborated with the Students' Union to raise awareness on practical ways to save money and reduce carbon footprints, facilitating student-led campus workshops, pop-up games and stalls



Through the HEAR recognised Sustainability
Award, Week of Work, Go Wales and SPIN
placements, we have provided employability skills for
over 900 students. This has supported extracurricular
engagements in reducing climate impacts through
a range of projects including tree planting, water
conservation, recycling, avoiding single use plastics,
energy conservation and renewable energy generation

#### OUR KEY COMMITMENTS (2021-2025)



#### CARBON MANAGEMENT

- CE 1. Scope 1 and 2: Be zero carbon for direct emissions (scope 1 and 2) by 2035, with at least a 70% reduction by 2030 (from 2015/16)
- CE 2. Implement the **Path to Zero** local engagement programme of work to achieve (on average) a 5% year on year reduction in scope 1 and 2 emissions including allocating and setting out clearly how Faculties, PSUs and stakeholders can contribute to emissions reduction
- CE 3. Scope 3: Achieve (on average) a 2.5% year on year reduction in scope 3 emissions, 50% by 2035 (35% by 2030)
- CE 4. Develop a programme of work for defining and achieving scope 3 sub-targets and monitoring programmes including: business travel, staff and student commuting, waste, water, food and drink, and procurement
- CE 5. Shift cultural working norms to increase sharing of offices, hot desking, home and remote working, where practicable and in line with business needs, and adoption of digital platforms to allow optimum use of available space

#### INFRASTRUCTURE

- CE 6. 1 MW of renewable wind electricity capacity installed at Bay Campus subject to planning, funding and other considerations
- CE 7. A further 300KW of renewable Solar PV electricity capacity installed at Bay Campus
- CE 8. A further 1MW of **renewable Solar PV** electricity capacity installed at Singleton Campus
- CE 9. 2MW of low carbon Power & Heat capacity installed at Singleton Campus

- CE 10. Work with Welsh Government Energy Service (WGES) in developing our infrastructure planning to reduce carbon emissions
- CE 11. Adopt a minimum requirement for achievement of BREEAM Refurbishment and Fit Out (RFO) standard or RICS SKA rating associated with university projects

#### **ADAPTATION**

CE 12. A scheme will be developed to enable offsetting of our unavoidable scope 3 emissions, considering potential verification standards (including but not limited to Gold Standard (GS), ISO 14064 and GHGP)

## CROSS-CUTTING ACTIVITIES COMMITMENTS

#### GOVERNANCE, MANAGEMENT, DECISION-MAKING



- CE 13. We will develop a simple but comprehensive corporate Sustainability and Climate Emergency Impact Assessment by which the University is able to consider whole life costs and the "climate proofing" of strategies and policies, investments, grant applications, new projects and initiatives
- CE 14. We will facilitate a Climate Emergency
  Working Group (staff and students) to discuss
  and plan the introduction and delivery of low
  carbon operations on our campuses
- Develop a budget profile and programme for scope 1 and 2 zero carbon from 2035 by the end of 2021 (our detailed transition plan)
- CE 16. Explore funding with university partners to enable a sequence of investments that decarbonise the energy we use (both small and large scale interventions) and enhance how we run the campus as a smart, integrated, local energy system to enable us to meet our targets
- CE 17. Develop Faculty and PSU based scope 1, 2 and 3 targets as part of their Sustainability Action Plans (SAPs) that are reviewed quarterly and reported through an annual management review
- CE 18. Continually improve carbon data reporting and agree SMART targets for reducing specific



- scope 3 carbon emissions with relevant supply chain contractors and service providers
- CE 19. We will become explicit and transparent about areas of our operations and work that have a high carbon impact and ensure these areas make a net contribution towards meeting carbon targets and the UN SDGs.

#### LEARNING, CAPACITY, SKILLS



- CE 20. Develop a carbon literacy toolkit, to enable staff and students to reduce impact from their activities, research and the spaces they use on campus
- CE 21. Support and develop opportunities to educate, upskill and train members of the staff and student population and the wider community in relation to carbon management and reducing our individual and collective carbon footprint
- CE 22. Explore opportunities available to develop climate emergency training packages as an online resource
- CE 23. Integrate climate emergency and carbon management commitments and aspirations into the Student Sustainability Award
- CE 24. Develop a series of learning modules as part of a university-wide **climate emergency outreach programme**, aimed at local feeder primary and secondary schools, colleges and community groups, supported by Discovery and other partners

## COMMUNICATION, ENGAGEMENT, INVOLVEMENT



- CE 25. Draw on teaching and research to help find solutions and inspire behavioural change for our university, wider community and beyond
- CE 26. Continue to be an active steering group member of **Low Carbon Swansea Bay**, working in partnership to help deliver a climate emergency response for the Swansea Bay area

- CE 27. Deliver a student and staff engagement programme for carbon reduction and wellbeing that will achieve a 10% reduction in carbon emissions and be aligned with the University Wellbeing Strategy
- CE 28. Support **Students' Union** societies' extracurricular efforts in this area (e.g. Environment and Ethics, Conservation and Ecology, Tree and People and Planet)
- CE 29. Integrate requirements for climate emergency and carbon management responsibilities and reporting requirements into **job descriptions** for relevant roles across the University
- CE 30. Pursue the inclusion of a sustainability and climate emergency induction as a key requirement for all new and returning students

#### OUR CONTRIBUTION TO OTHER GOALS

#### WELLBEING AND HUMAN HEALTH



CE 31. Maximise the co-benefits of reducing carbon emissions, climate change adaptation and improving human wellbeing in our work to achieve the Public Health Wales Corporate Health Standard Gold and Platinum award and to support the University Wellbeing Strategy


#### WELLBEING OF FUTURE GENERATIONS



- NI 4. Levels of nitrogen dioxide (NO<sub>2</sub>) pollution in the
- NI 11. Percentage of businesses which are innovationactive
- Capacity (in MW) of renewable energy equipment installed
- NI 13. Concentration of carbon and organic matter in soil
- NI 14. The Ecological Footprint of Wales



- NI 15. Amount of waste generated that is not recycled, per person
- NI 29. Mean mental wellbeing score for people
- NI 32. Number of properties (homes and businesses) at medium or high risk of flooding from rivers and the sea
- NI 41. Emissions of greenhouse gases within Wales
- NI 42. Emissions of greenhouse gases attributed to the consumption of global goods and services in Wales
- NI 46. The Social Return On Investment (SROI) of Welsh partnerships within Wales and outside of the UK that are working towards the United Nations Sustainable Development Goals




# UNITED NATIONS SUSTAINABLE DEVELOPMENT GOALS





















# FULL ANNUAL CARBON EMISSIONS DATA REPORTED ON HESA EMR: <a href="https://www.hesa.ac.uk/data-and-analysis/estates">https://www.hesa.ac.uk/data-and-analysis/estates</a>

**GET INVOLVED:** 

HTTPS://WWW.SWANSEA.AC.UK/SUSTAINABILITY/GET-INVOLVED/

CONTACT THE SUSTAINABILITY TEAM:
HTTPS://WWW.SWANSEA.AC.UK/SUSTAINABILITY/CO

NTACT-US/

SWANSEA UNIVERSITY SUSTAINABILITY STRATEGY: HTTPS://ONLINE.FLIPPINGBOOK.COM/VIEW/8981576
23/

FOR FURTHER INFORMATION ON THIS REPORT: TEIFION MADDOCKS SUSTAINABILITY MANAGER, T.H.MADDOCKS@SWANSEA.AC.UK